

Project Management

Project Management Tools

Dr Mohd Yazid
Faculty of Manufacturing Engineering
myazid@ump.edu.my

Project management tools

Aims

 To introduce management tools that are available for project managers.

Expected Outcomes

Students are able to apply management tools in various conditions.

References

- William, R.T. 2013. Project Management. Random Exports
- Heagney, J. 2012. Fundamentals of Project Management. American Management Association.
- Richardson and Gary, L. 2010. Project Management theory and practice. Taylor and Francis.

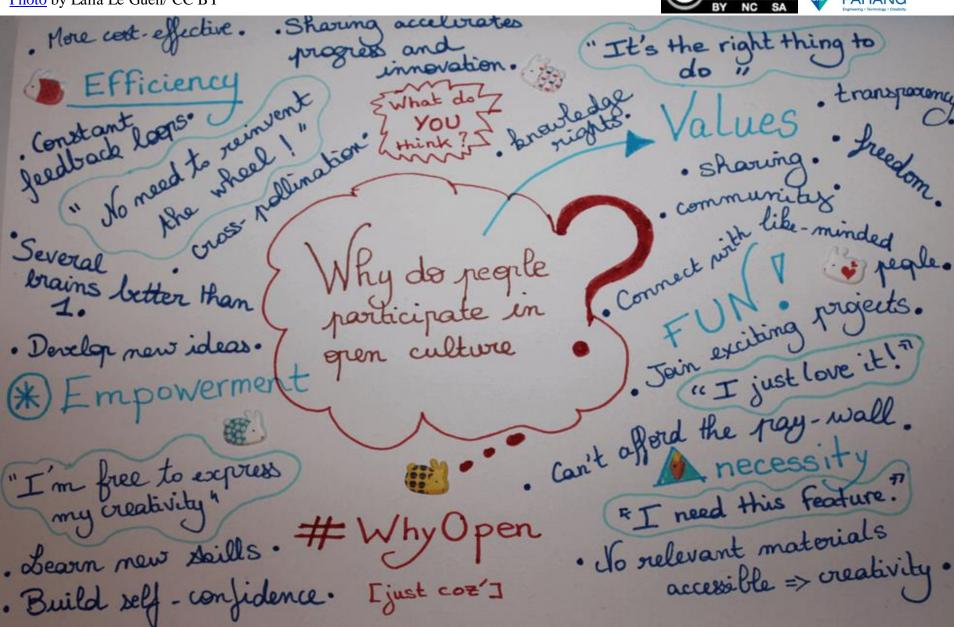
Content

- Management tools
- Tool selection

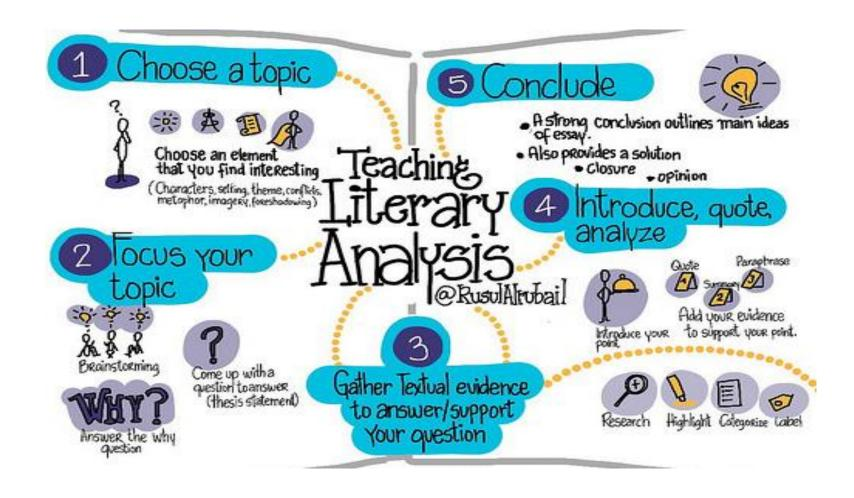


No.	Туре	Description
1	Brainstorming	Mainly purpose for generating various ideas and to find several solutions.
2	Thought Process Map	Representing graphically series of ideas.
3	Quality Functional Deployment	Correlation between customer requirements to several parameters.
4	Kano Model	Tool to distinguish types of product requirements which significantly / not significantly influence to the customer satisfaction.
5	Affinity Diagram	Organize ideas generated by team members.
6	Fishbone Diagram	To graphically identify possible causes related to the problem and discover root causes as possible.
7	Check sheet	A form used to allow a team to systematically record a data.
8	Pareto chart	Bar graph where y-axis represents frequency of occurrence.
9	Nominal Grouping Technique	A decision making tool used by utilizing the opinion by each team member.
10	Delphi technique	A tool to achieve aggregate opinions from experts at particular area.
11	SWOT analysis	A tool that identify whether to use/not use a component.

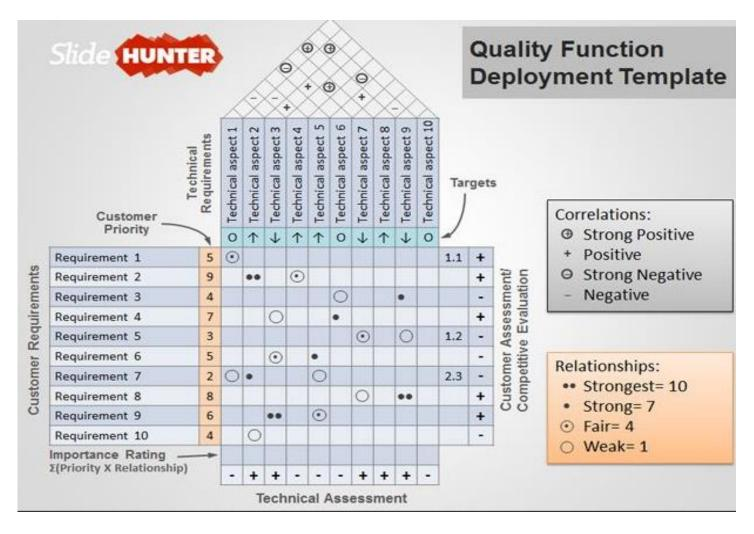




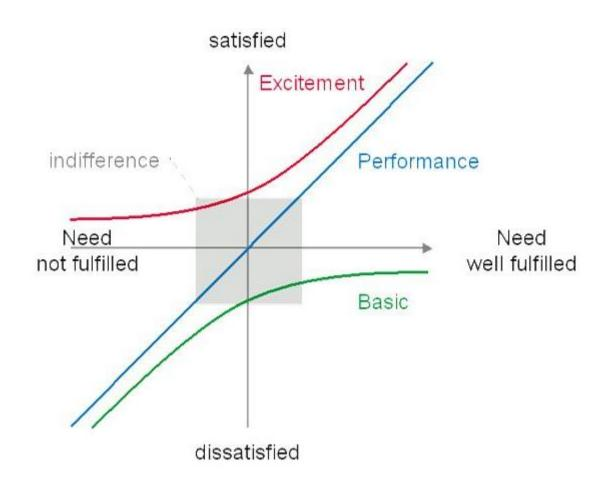




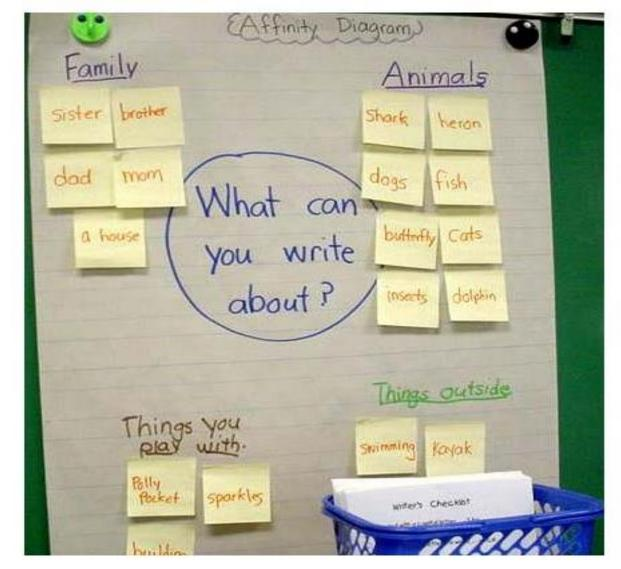




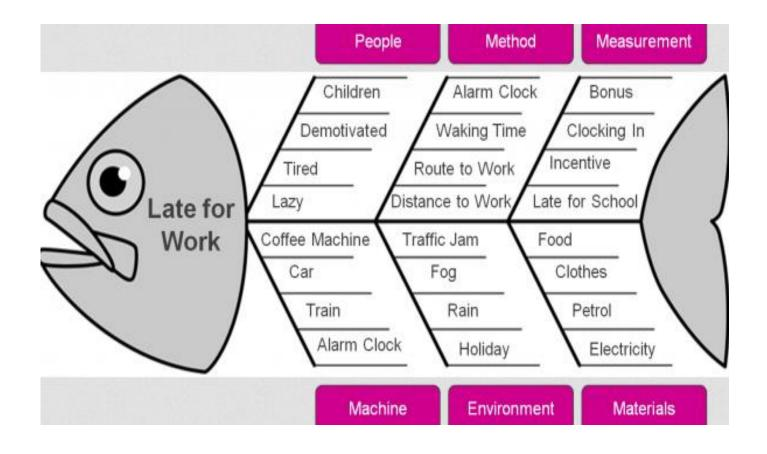








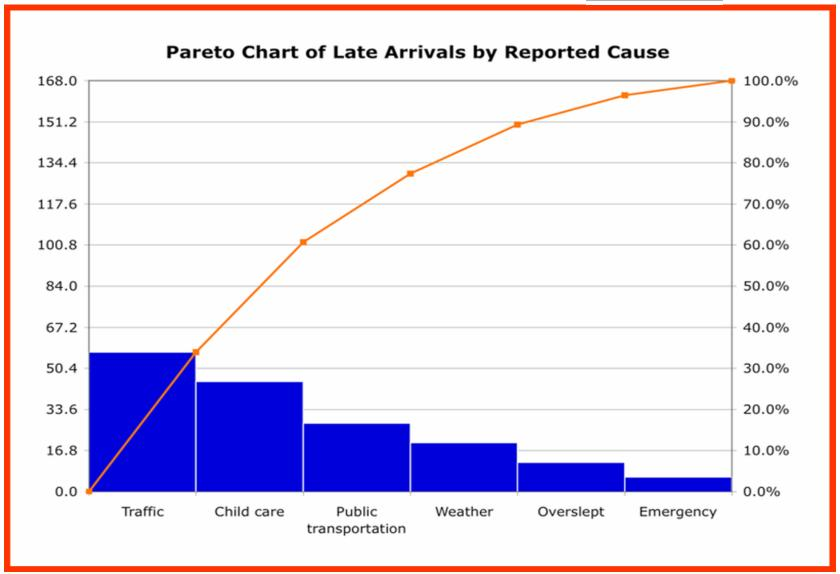




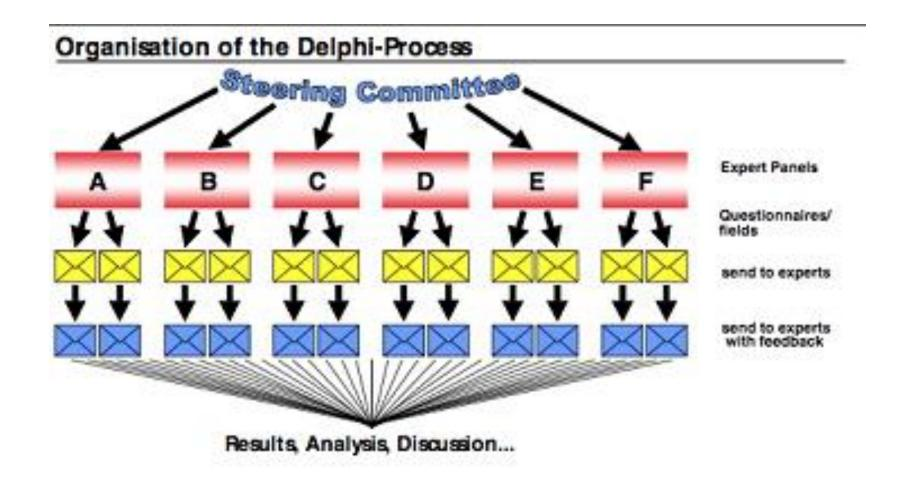


BEFOR	3	CRANKSHAFT DATA SHEET						Joh No :	WO-ENG 09	12	-		
		1, 753		100				Description.:					
		0-1	- n	-n n n-	na al	1							
(mti)													
Cranknin Dia :		n-n n-(- -∩-∩-(- -n n-1						Engine Model. : Detroit Diesel			I 7163-7305		
		V-U V-U							Shaft No. :				
Manager Date		Design Discourage of the Control of						Engine No. :				40	
Measuring Poir		Basic Diameter	1 114.072	2	3	4	5	6	111 007	8	_	10	
Main Journal Dia.:	A	Max : 114.305	114.273	114.283	114.290	114.288	114.282	114.287	114.287	114.286	114.286	114.287	
	В	Min : 114.262	114.277 183 / 180	114.290 184 / 181	114.288 191 / 197	114.288 187 / 186	114.287 187 / 186	114.292 181 / 183	114.287 190 / 190	114.288	114.280	114.286	
Crankpin Dia.:	A B	Max : 76.205	183 / 178	179 / 176	187 / 192	184 / 183	187 / 186	178 / 177	187 / 190	173 / 177 178 / 176	\iff	\Leftrightarrow	
Alianment :	В	Min : 76.162	103 / 1/0	1/9/1/0	101 / 192	104 / 103	101 / 100	1/0/1//	107 / 190	1/0 / 1/0	1	1	
Alignment.:	in lo	urnal Roughness Test. :	Pa: 0	 20 μm	Main Jou	rnal Radius. :	NIL	- /	1	1	/	,	
IVIa		ikpin Roughness Test. :				opin Radius. :	NIL						
Main Journal Hardness Test. :		Ra: 0.26 µm 47.1 HRC		Clair	piri Raulus	IVIL							
		ankpin Hardness Test. :	49.3 HRC										
Crack Test / Magnetic Dynaflux		-	: NIL										
Remarks. :		agricus Dyrianax root.											
					111							Page 2	
- All main journals	and o	crankpins within tolerand	e.	C	14	U							
Recommendation:	Allı	main journals and crank	oins requires	polishing.									
► ► Crankshaft	C	amshaft1 / camshaft2	camshaft3	camshaft4	Line Boring	Conrod 🔏	Cylinder Hea	ad 🧹 Milling E	Boring 14				

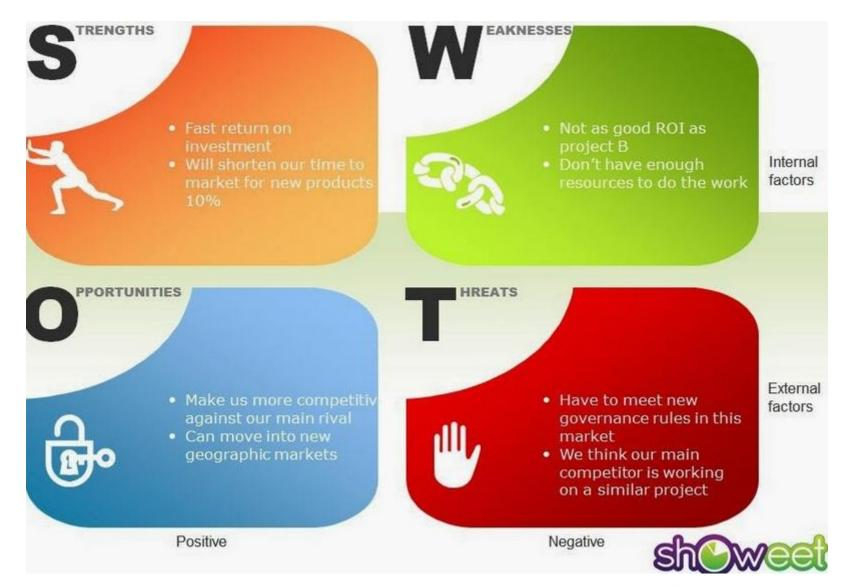














Tool	Generating Idea	Making Decision
Brainstorming		
TMAP		
QFD		
Kano model		
Affinity diagram		
Fishbone diagram		
Check sheet		
NGT		
Delphi technique		
Pareto chart		
SWOT		

Conclusion

- Conclusion #1
 - Students are able to apply management tools in various conditions.





Lecture 2

Dr Mohd Yazid